# **EAM 360**



EAM360 Experience the power of mobility

Technology at its Best, User Experience at Core!

# **Offices**



#### **USA**

Sales & Partners

#### Canada

Development & Sales

#### India

Development & Sales

#### Australia

Sales & Partners

### Singapore

Development & Sales

#### **UAE**

Sales & Partners



# EAM360 Overview





33 EAM Clients

17 EAM360 Clients

**3000+** Users

6
Industries

100%
Successful Implementations

1,000,000+
WO's and SR's Processed, Assets
Maintained, Locations Reached

# EAM360 Application Suite

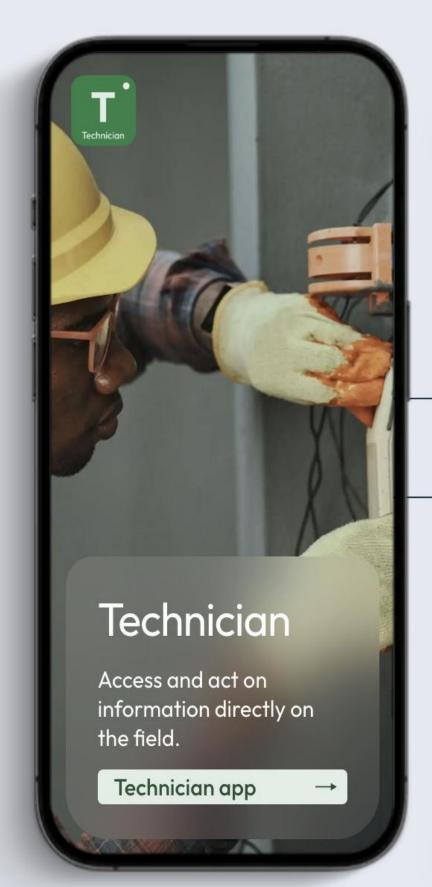


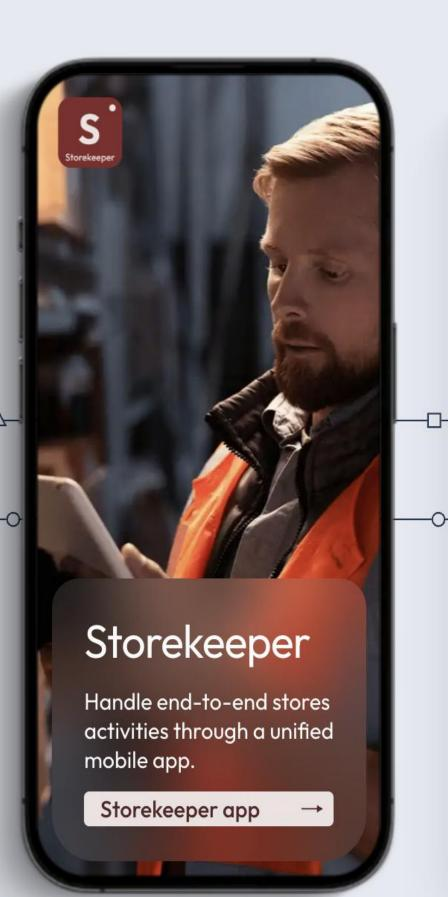
















# EAM360 Application Suite







EAM360 is Sedin's Proprietary Mobile Application for Maximo and an IBM-validated solution.



EAM360 interacts with IBM's Maximo application in both real-time (connected) & offline (disconnected) modes.



EAM360 is a 100% Native Mobile app developed exclusively for Maximo

## EAM360 - The Differentiators

#### Speed and Responsiveness

Native apps use platform-specific languages (Swift for iOS, Kotlin/Java for Android)

#### Exceptional user experience

Native apps harness platform-specific UI elements, offering a consistent and familiar UI.

#### Security

Native apps leverage OS security features, implementing strong encryption mechanisms to protect sensitive enterprise data.

#### Scalable & future-proof

Native apps have direct access to device functionalities (camera, GPS, sensors) for advanced features like Augmented Reality & Location-based services, making them scalable & future-proof.



**Speed and Responsiveness** 

**Exceptional user experience** 

The Native Edge

Security

Scalable & future-proof

# EAM360's Key Clients











































# EAM360 Application Integrations























# **Business Benefits**

- Decisiveness
- Collective consciousness
- Greater insight into processes
- Anticipation of pending problems / cost savings





Time Taken to Complete Inspection (Average)


# **Business Benefits**

•	J

Activity	Time Taken in Minutes (Before)	Time Taken in Minutes (After)	Improvement
Telog – record 5 city flows	15	1	93 %
Infl / Effluent sampling	30	15	50%
UV building check – checking building and weirs	5	2	60%
RAS 1 – checking sodium hypochlorite residuals for Effluent and Filters	10	6	66%
Grit Removal Building – checking psi, seal water pressure, declassifier psi	10	1	90%
AB weir check – check weirs on Aeration Basins 9-11	5	3	40%
Blower Building 1 – record blowers in service and AC temp	5	1	80%
RAS 3 – Record seal water psi on 7 pumps	10	1	90%
Diamond Filter 7/8 influent check – checking influent channel water conditions	5	1	80%
Raw Pump Station # 2 – checking AC temps, pumps in service seal water psi	15	1	93%
Friday lab inspection completion during daily analysis	240	150	37%
Tuesday lab inspection completion during daily analysis	210	90	57%
Wednesday lab inspection completion during daily analysis	180	90	50%
Lab inspection completion during daily analysis - (Mondays, Thursdays, Saturdays and Sundays)	150	60	60%



# THANK YOU



Louis Innocent
Business Development Manager
louis@eam360.com